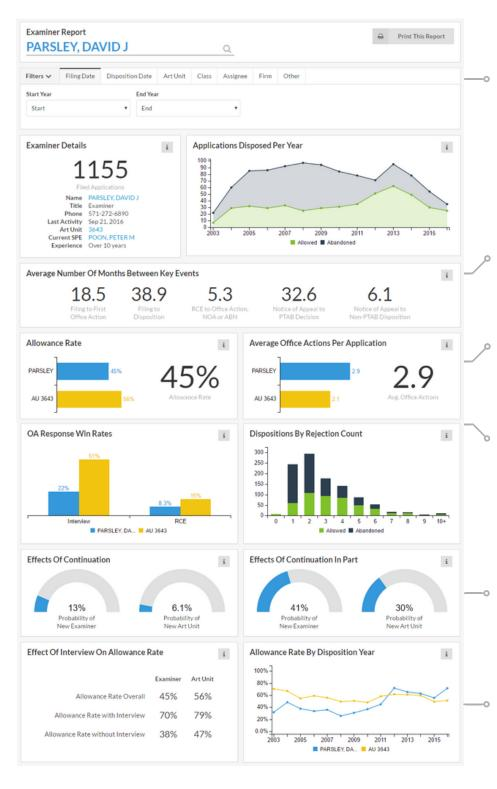
THE BASICS

In a nutshell, an Examiner Report is an interactive tool that helps attorneys and agents predict the future. It provides actionable insights that help practitioners impress clients, partners, and (of course) patent examiners. Moreover, the information is tailorable to your needs. Every Examiner Report includes filtering options that let you narrow results by application type, art unit, and time.



FILTERS & OVERVIEW

All Examiner Reports let you filter by filing date, disposition date, art unit, class, assignee, firm, and more. Below the filters, you'll find preliminary examiner details and a graphical breakdown of disposed applications over time. You can also view by filing date by clicking the "i" icon.

EXAMINER TIMINGS

We also include average timings between key events. In this example, you can expect to wait about 18.5 months for your first Office Action and about 38.9 months for final disposition.

ALLOWANCE RATE & OFFICE ACTIONS

Every Juristat report provides the allowance rate of the examiner as compared to their art unit. Comparative office action averages are also provided.

OFFICE ACTION WIN RATES & DISPOSITION AFTER REJECTION

In addition to the averages discussed above, each Examiner Report includes win/loss rates for RCEs, appeals, and examiner interviews. This information helps users justify strategies, maximize profits, and budget predictably. The graph on the right shows disposition results after a given number of rejections.

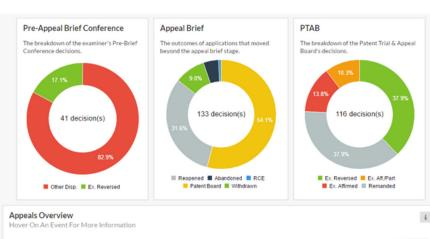
CONTINUATIONS & CIPs

Ever wonder if you can get out of a particular art unit or avoid a particular examiner? This section shows your chances of doing just that after filing a continuation or CIP.

ALLOWANCE RATE OVER TIME & CLAIMS CHANGES

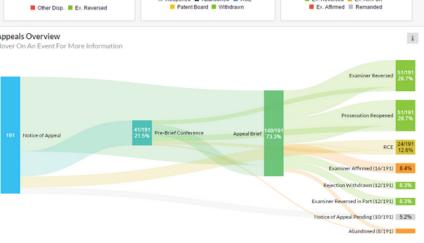
Examiner Reports make it easy to see how an examiner's allowance rate has changed over time. You can also see how many claims and words are gained/lost on average.

EXAMINER REPORTS (CONTINUED)



APPEAL OUTCOMES BY STAGE

This section breaks down appeal outcomes by stage. As with most Juristat graphs, you can hover over the individual elements for additional granularity. Here, we see the PTAB reverses this examiner 37.9% of the time.



FREQUENT ASSIGNEES & FREQUENT FIRMS

We've included two tables that let you quickly see which assignees and firms the examiner deals with the most. Click a name to see Juristat's Business Intelligence Report for that entity.

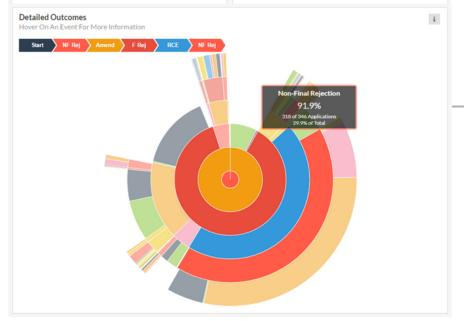


| Firm | Apps - |
|--------------------------|--------|
| Baker Botts L L P | 17 |
| Zarley Law Firm Plc | 17 |
| Jacobson Holman Pilc | 15 |
| Husch Blackwell Llp | 12 |
| Young And Thompson | 11 |
| Thomas Horstemeyer | 9 |
| Hoyng Monegier Llp | 8 |
| Becker & Poliakoff, P.A. | 8 |
| Merchant And Gould | 8 |
| Bacon And Thomas Plic | 8 |

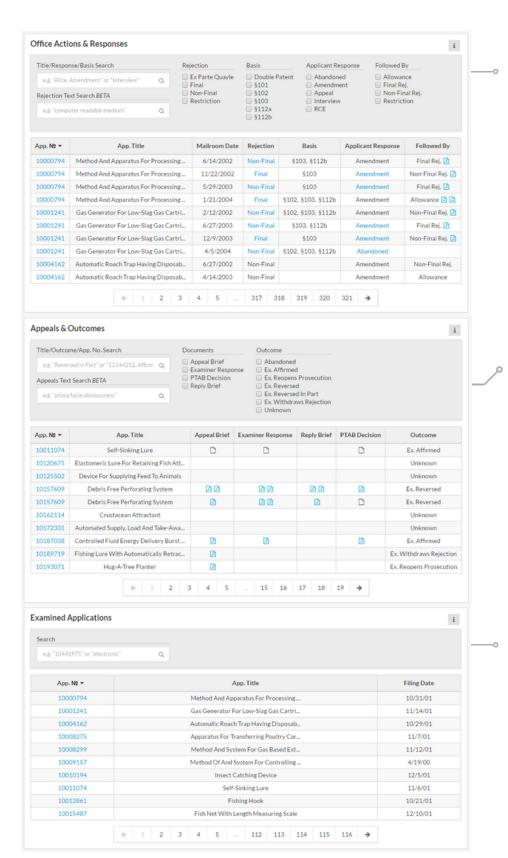
.

OUTCOMES AFTER FINAL REJECTION

Juristat also includes a breakdown of outcomes after final rejection. This feature is interactive and lets you hover over particular paths for additional information.



EXAMINER REPORTS (CONTINUED)



REJECTIONS & TEXT SEARCH

Juristat's rejection tool gives you a detailed history of the examiner's prior rejections. The blue sections link directly to the rejection documents. Users can easily filter this data by code section, rejection type, final outcome, applicant response, examiner response, and even Alice rejections. We've also added a text box so you can easily search by rejection type, rejection basis, title, subsequent office action, and more.

APPEAL BRIEFS, DECISIONS, & TEXT SEARCH

Study the actual briefs and decisions. This table provides the documents used in prior prosecutions. See which strategies worked and which did not. You can also use the search box to find specific outcomes, documents, and applications.

APPLICATIONS

Each report ends with a table of the examiner's previous applications. This section provides the information you need without the hassle of PAIR.